NYB

CSM NYB DS E 4 4

Powerful. Tough. Future-Proof.

Our NY industrial Box PC has been designed from first principles to be powerful, reliable and scalable, making it ideally suited to visualization, data handling, measuring and controlling. The latest insights in design simplification eliminates faults caused by complexity which, with other unique design features, maximizes uptime and reduces costs. The future will be IT driven: Omron's Industrial PC platform will make you part of it.







NYB1E, NYB27

NYB35, NYB2C

NYB35, NYB2C, NYB2A

Features

- No internal cables to cut faults, maximizes uptime
- Unique simplified thermal design to reduce downtime
- Powerful Intel® CoreTM technology for optimized performance
- Industrial CPU's with long availability
- Three Ethernet ports to increase connectivity
- USB3.0 for fast data-transmission
- Optional NY Monitor Link interface for connectivity up to 100 m

Windows is a registered trademark of Microsoft Corporation in the United States and other countries.

The SD and SDHC logos are trademarks of SD-3C, LLC.

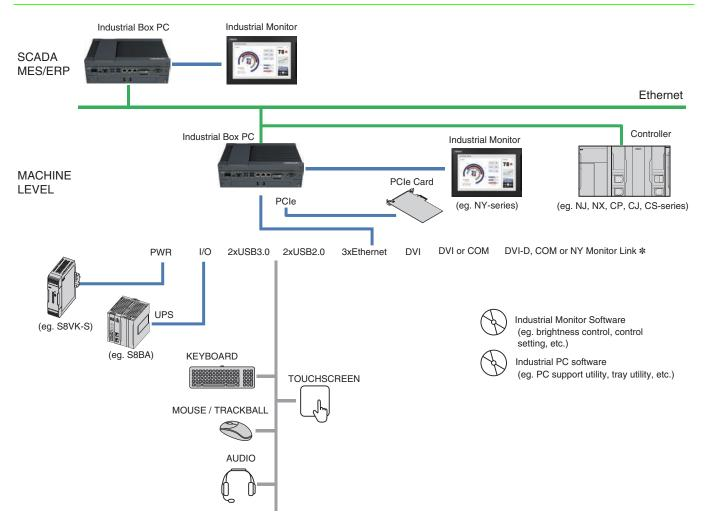
Intel, Xeon, Celeron, Intel Atom and Intel Core are trademarks or registered trademarks of Intel Corporation or its subsidiaries in the United States and other countries.

CFAST is a registered trademark of CompactFlash Association.

Other company names and product names in this document are the trademarks or registered trademarks of their respective companies.

The product photographs and figures that are used in this document may vary somewhat from the actual products.

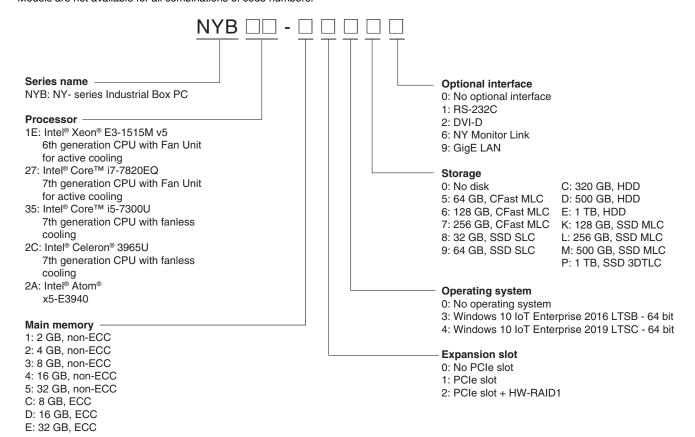
System Configuration



*NY Monitor Link option: Connect monitor up to 100 m via Ethernet cable.

Model Number Structure

The purpose of this model number legend is to provide understanding of the meaning of specifications from the model number. Models are not available for all combinations of code numbers.



Ordering Information

NY-series Industrial PC Platform

Recommended models

The industrial Box PC has extended configuration possibilities to meet your requirements, below an overview of the most used and recommended models. Selecting one of the models below will bring the benefit of faster delivery times.

In case your preferred model is not listed below, please contact your Omron representative to discuss the possibilities.

5							
Product name	Operating system	CPU type	CPU type RAM memory		Interface option	PCle-slot	Model
		Intel® Xeon®	8GB (non-ECC type)	128 GB SSD type	RS-232C	Yes	NYB1E-313K1
		E3-1515M v5	8GB (ECC type)	(MLC)	N3-2320	Yes	NYB1E-C13K1
	Windows 10 IoT Enterprise 2016	Intel® Core™	8 GB	256 GB CFast type (MLC)	No	No	NYB35-30370
	LTSB - 64 bit	i5-7300U	(non-ECC type)	128 GB SSD type (MLC)	RS-232C	Yes	NYB35-313K1
		Intel [®] Celeron™ 3965U	8 GB (non-ECC type)	256 GB CFast type (MLC)	No	No	NYB2C-30370
Industrial Box				128 GB SSD type (MLC)	RS-232C	Yes	NYB2C-313K1
PC		Intel® Atom® x5-E3940	4 GB (non-ECC type)	128 GB CFast type (MLC)	No	No	NYB2A-20460
			8 GB (non-ECC type)	256 GB CFast type (MLC)	No	No	NYB2A-30470
	Windows 10 IoT			128 GB SSD type (MLC)	No	No	NYB27-30460
	Enterprise 2019 LTSC - 64bit	Intel® Core™	8 GB	500 GB SSD type (MLC)	RS-232C	Yes	NYB27-314M1
		i7-7820EQ	(non-ECC type)	500 GB SSD type (MLC) Hard RAID	RS-232C	Yes	NYB27-324M1
				1 TB SSD type (3DTLC)	RS-232C	Yes	NYB27-314P1

Accessories

Optional Hardware

Product name	Specifications	Model
Mounting Brackets * 1	Book mount	NY000-AB00 NY000-AB02 NY000-AB04 NY000-AB05
	Wall mount	NY000-AB01
	Card type: SD Card Capacity: 2 GB Format: FAT16	HMC-SD292
SD Memory Cards	Card type: SDHC Card Capacity: 4 GB Format: FAT32	HMC-SD492
	Card type: SDHC Card Capacity: 16 GB Format: FAT32	HMC-SD1A2
IOD Floor Dubon	Capacity: 2 GB	FZ-MEM2G
JSB Flash Drives	Capacity: 8 GB	FZ-MEM8G
	Storage type: HDD, Capacity: 320 GB	NY000-AH00
	Storage type: HDD, Capacity: 500 GB	NY000-AH01
	Storage type: HDD, Capacity: 1 TB	NY000-AH02
	Storage type: SSD SLC, Capacity: 32 GB	NY000-AS00
	Storage type: SSD SLC (Apacer), Capacity: 64 GB	NY000-AS01
	Storage type: SSD SLC (Hagiwara), Capacity: 64 GB	NY000-AS03
Storage Devices	Storage type: SSD MLC (Innodisk), Capacity: 128 GB	NY000-AS04
3	Storage type: SSD MLC, Capacity: 500 GB	NY000-AS05
	Storage type: SSD 3DTLC, Capacity: 1 TB	NY000-AS07
	Storage type: SSD MLC (Innodisk), Capacity: 256 GB	NY000-AS08
	Storage type: CFast MLC, Capacity: 64 GB	NY000-AT00
	Storage type: CFast MLC, Capacity: 128 GB	NY000-AT01
	Storage type: CFast MLC, Capacity: 256 GB	NY000-AT02
	Cable length: 2 m Supports DVI-D Minimum bend radius: 36 mm	NY000-AC00 2M
DVI Cables	Cable length: 5 m Supports DVI-D Minimum bend radius: 36 mm	NY000-AC00 5M
ndustrial Monitor	LCD touchscreen Multi-touch functionality Supply voltage: 24 VDC 2 USB Type-A Connectors Programmable brightness control Standard and 100 m cable models are available.	NYM1□W-C10□□
	Output voltage: 24 VDC Push-In Plus terminal blocks	S8VK-G□□□24
Power Supply	Output voltage: 24 VDC EtherNet/IP, Modbus TCP-Compatible	S8VK-X□□□24A-EIP
	Output voltage: 24 VDC Compact	S8VK-S□□24
	Output voltage: 24 VDC Three-phase 200-V Power Supplies	S8VK-WA□□24
JPS * 2	Output voltage during backup operation: 24 VDC ± 5%	S8BA
UPS Communication Cable	Cable length: 2 m Signals for Signal output (BL, TR, BU, WB) Remote ON/OFF input UPS Stop Signal input (BS)	S8BW-C02

Note: Orders for NY000-AS02 are no longer accepted, as of November 30, 2018.

*1. Select the required type:

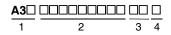
NY000-AB00: for NYB1E, NYB27-□1, NYB27-□2

NY000-AB02: for NYB35-□1, NYB35-□2, NYB2C-□1

NY000-AB04: for NYB35-□0, NYB2C-□0, NYB2A-□0

NY000-AB05: for NYB27-□0 ***2.** Revision number 04 or higher.

The revision number of the UPS can be retrieved from the serial number label on the product and the product packaging.



Item	Description
1	Product code
2	Product period and sequential number
3	Revision number
4	RoHS status

Spare Parts

The following spare parts for the Industrial Box PC are available.

Product name	Specifications	Model
Battery	One battery is supplied with the Industrial Box PC. The battery supplies power to the real-time clock. The battery is located inside the Industrial Box PC. Service life: 5 years at 25°C	CJ1W-BAT01*
Fan Unit	The Fan Unit is available for the Industrial Box PC that has active cooling. Service life: 70,000 hours of continuous operation at 40°C with 15% to 65% relative humidity. Shelf life: 6 months This is the storage limitation with no power supplied.	NY000-AF00
Accessory Kit	Accessory Kit containing all accessories supplied with the Industrial Box PC. • Power connector • I/O connector • Drive bracket for drive installation • 4 mounting screws for drive installation • PCIe Card support for PCIe Card installation • PCIe Card clip for PCIe Card installation	NY000-AK00
	Power connectors (10 pcs) for Industrial Box PC and Industrial Panel PC	NY000-AK01

^{*}Only for models with replaceable battery.

Installed Support Software

Item	Specifications
Industrial PC Support Utility	The Industrial PC Support Utility is a software utility to assist in diagnosing and resolving problems of the Industrial Box PC. It is pre-installed on the Industrial Box PC and the Industrial Panel PC.
Industrial PC Tray Utility	The Industrial PC Tray Utility is a software utility that provides information about the current state of the Industrial PC, its related devices, and associated software. It is pre-installed on the Industrial Box PC and the Industrial Panel PC.
Industrial PC System API	The Industrial PC System API allows programmers to create programs that can retrieve information or set an indicator status of the Industrial Box PC. The API makes use of the included IPC System Service to manage the hardware. It is pre-installed on the Industrial Box PC and the Industrial Panel PC.
Industrial Monitor Utility	For the optional OMRON Industrial Monitor. The Industrial Monitor Utility provides a user interface to control settings and display details of connected Industrial Monitors. It is pre-installed on the Industrial Box PC and the Industrial Panel PC.
Industrial Monitor Brightness Utility	For the optional OMRON Industrial Monitor. The Industrial Monitor Brightness Utility is a small software utility that allows you to control the brightness of the screen backlight of all connected Industrial Monitors. It is pre-installed on the Industrial Box PC and the Industrial Panel PC.
Industrial Monitor API	For the optional OMRON Industrial Monitor. The Industrial Monitor API allows programmers to create applications that can control the hardware features and retrieve information from connected Industrial Monitors. It is pre-installed on the Industrial Box PC and the Industrial Panel PC.
Industrial PC Rescue Disk Creator	The Industrial PC Rescue Disk Creator creates a USB Rescue Disk which can be used to back-up and restore the Omron IPC Operating System. It is pre-installed on the Industrial Box PC and the Industrial Panel PC.

Soft-NA

Product name	Specifications	Number of licenses	Media	Model
	The Soft-NA is software that displays information on FA manufacturing sites while providing safety, reliability,	- (Media only)	DVD	NA-RTSM
Soft-NA	and maintainability as an industrial display on which operations can be performed as necessary. The Soft-NA runs on the following OS:	1 license		NA-RTLD01
		3 licenses	USB dongle	NA-RTLD03
	Windows 10 Pro Version 1903 or later 64 bit	10 licenses		NA-RTLD10

System Requirements

	Item	Requirement		
OS		Windows 10 Pro Version 1903 or later 64 bit		
Processor		Intel Atom® x5-E3940 equivalent or higher processor		
RAM		4 GB or more		
Free space in the hard dr	ve necessary for installation	1 GB or more		
Optical disk drive		DVD-ROM drive		
Communication next	USB	USB2.0 Type-A x 2 *1		
Communication port	LAN	Ethernet x 2 *1		

^{*1.} Since one port is for project transfer, it is not required unless the corresponding path is used.

Note: Refer to NA-series catalog (Cat. No. V413) for the system configuration of Soft-NA.

General Specifications

Performance Specifications

Periorm	Item			NYB1E- 1	NYB27- 1	NYB35- □1□□□ NYB35- □2□□□	NYB2C-	NYB27- □0□□□	NYB35- □0□□□	NYB2C- □0□□□	NYB2A- □0□□□	
		CPU typ	oe e	Intel® Xeon® E3-1515M v5	Intel® Core™ i7-7820EQ	Intel® Core™ i5-7300U	Intel® Celeron® 3965U	Intel® Core™ i7-7820EQ	Intel® Core™ i5-7300U	Intel [®] Celeron [®] 3965U	Intel [®] Atom [®] x5-E3940	
		Cores /	Threads	4/8	4/8	2/4	2/2	4/8	2/4	2/2	4/4	
		CPU ba	se frequency	2.8 GHz	3.0 GHz	2.6 GHz	2.2 GHz	3.0 GHz	2.6 GHz	2.2 GHz	1.6 GHz	
	CPU	frequen	m turbo cy	3.7 GHz	3.7 GHz	3.5 GHz	-	3.7 GHz	3.5 GHz		1.8 GHz	
		Cache		8 MB	8 MB	3 MB	2 MB	8 MB	3 MB	2 MB	2 MB	
		Cooling	details	Requires acti (fan)	ve cooling	Passive cod (fanless)	oling	Requires active cooling (fanless) Passive cooling (fanless)			ı	
		Intel CP	U category	Industrial (10	0% operation	minimal 10yr)					
Main system		Memory	size *1	8, 16 or 32 GB	8, 16 or 32 GB	4 or 8 GB	4 or 8 GB	8, 16 or 32 GB	8 or 16 GB	4 or 8 GB	2, 4 or 8 GB	
	Memory	Memory		DDR4 (ECC is available)	DDR4 (non E	ECC)					DDR3L (non ECC)	
	Trusted pla	tform mo	dule (TPM)	Available	ı							
	Graphics controller			Pro Graphics. Up to two independent screens.	Graphics. Up to two independent screens. Intel® HD Graphics. Up to two independent screens.							
				Intel [®] Iris [™] Pro Graphics P580	Intel® HD Graphics 630	Intel® HD Graphics 620	Intel® HD Graphics 610	Intel® HD Graphics 630	Intel® HD Graphics 620	Intel® HD Graphics 610	Intel [®] HD Graphics 500	
	Watchdog			Yes					ļ.			
Operating system	Windows O	ows OS		Windows 10 IoT Enterprise 2016 LTSB - 64 bit	Windows 10 IoT Enterprise 2019 LTSC - 64 bit	Windows 10 IoT Enterprise 2016 LTSB - 64 bit		Windows 10 IoT Enterprise 2019 LTSC - 64 bit	Windows 10 loT		Enterprise 2019 LTSC -	
	Hard Disk Drive		• 320 GB, 500 GB, 1 TB Serial ATA 3.0	• 500 GB, 1 TB Serial ATA 3.0	• 320 GB Serial ATA 3.0 N/A							
	Drives *1	SLC type		64 GB Serial ATA	3.1	• 64 GB Serial ATA 3.1						
Storage devices		Solid State Drive	MLC type	• 128 GB, 500 GB Serial ATA 3.1	• 128 GB, 256 GB, 500 GB Serial ATA 3.1	• 128 GB Serial AT	¯A 3.1	• 64 GB, 128 GB, 256 GB Serial ATA 3.1, CFast				
			3DTLC type	N/A	1 TB	N/A	N/A	N/A	N/A	N/A	N/A	
	Drive bays	(HDD/SSI	D) *2	2	2	2	2	CFast slot	CFast slot	CFast slot	CFast slot	
	Hardware-RAID support			NYB1E- □2□□□ only	NYB27- □2□□□ only	NYB35- 2000 only	N/A	N/A	N/A	N/A	N/A	
	Power conn	ector		24 VDC								
	I/O connect	or	of ports	2 inputs (UPS signal and power OFF control) and 1 output (Industrial Box PC power state)								
	USB2.0		m current	500 mA								
	Type-A		m cable									
		length	cabie	5 m								
			of ports	2								
Connectors	USB3.0		m current	900 mA								
	Type-A Maximum cable		3 m									
Connectors	Турс-А	length		3								
Connectors	Ethernet	length	of ports	3								
Connectors		length			00BASE-TX o	r 1000BASE	-T					
Connectors	Ethernet	length Number Physica				r 1000BASE						
Connectors	Ethernet	length Number Physica	I layer nterface	10BASE-T, 1 Digital or ana		Digital only						

			NYB1E-								
	Item			NYB27- □1□□□ NYB27- □2□□□	NYB35- □1□□□ NYB35- □2□□□	NYB2C- □1□□□	NYB27- □0□□□	NYB35- □0□□□	NYB2C- □0□□□	NYB2A- □0□□□	
	RS-232C		Standard DSL	JB9 connecto	r (Non-Isolate	ed)	N/A				
		Video interface	Digital only				N/A				
	DVI-D	Resolution	Up to 1,920 x	1,200 pixels	at 60 Hz		N/A				
	DVI-D	Maximum DVI cable length	Dependent up resolution	oon connected	d monitor type	and	N/A				
Optional		Video interface	Digital only								
connector		Resolution	1,280 x 800 p	1,280 x 800 pixels at 60 Hz							
(select one per system)	NY Monitor	Connector type	RJ45								
por cyclom,	Link	Cable shielding, type and max. length	S/FTP, Cat.6A, 100 m								
		USB data throughput	280 Mbps ma	x.							
	GigE LAN	Physical layer	10BASE-T, 100BASE-TX 1000BASE-T	or			-				
PCle	Configuration	on	X4 (4 lanes) up to Gen 3		X2 (2 lanes) up to Gen 3						
Card Slot	Card height		Standard height cards, 4.20 inches (106.7 mm) *3				N/A				
	Card length	Card length		Half length cards, 6.6 inches (167.65 mm)			N/A				
	Model		CJ1W-BAT01		Non replace	able battery	CJ1W-BAT01	Non replace	able battery		
Battery	Service life	Service life		°C	10 years at	40°C *4	5 years at 25°C	10 years at 40°C *4			
	Model		NY000-AF00		No fan unit		NY000-AF00	No fan unit			
Fan unit	Service life	Service life		of peration 15% to 65% lity	-	-	70,000 hours of continuous operation at 40°C with 15% to 65% relative humidity	_			
LED	LED			PWR, ERR, HDD, RUN							

^{*1.} Not all combinations are possible or standard available. Please contact your Omron representative to discuss the possibilities.

*2. Depending on the model one or two drives are supported.

*3. Low profile cards, 2.536 inches (64.4 mm) are not supported.

*4. Battery service life highly depend on circumtance and is in normal operation 20yr longer

Electrical Specifications

	Item	NYB1E-	NYB27- □1□□□ NYB27- □2□□□	NYB25-	NYB1C-	NYB35- 10000 NYB35- 2000	NYB2C-	NYB27- □0□□□	NYB35- □0□□□	NYB2C- □0□□□	NYB2/ □0□□
J type		Intel® Xeon® E3-1515M v5	Intel® Core™ i7-7820EQ CPU	Intel® Core™ i7-4700EQ CPU	Intel® Celeron® 2980U CPU	Intel® Core™ i5-7300U	Intel® Celeron® 3965U	Intel® Core TM i7-7820EQ	Intel® Core™ i5-7300U	Intel® Celeron® 3965U	Intel® Atom® x5-E394
ed pow	er supply voltage	24 VDC, no	n-isolated				-1				
wable ge	power supply voltage	20.4 to 28.8	3 VDC								
unding	g method	Ground to I	ess than 100	Ω							
sh cur	rent	At 24 VDC:	12 A / 6 ms	max. for cold	start at roor	n temperatu	ire				
rvoltag	ge category	Meets IEC	61010-2-201	Category II							
C immu	unity level	IEC 61131-	2: Zone B								
accur	acy	At ambient	temperature	of 55°C: -3.5 of 25°C: -1.5 of 0°C: -3 to	to +1.5 min	error per m					
er but	ton life	100,000 op	erations			1			,		
tery life)	5 years at 2	25°C (for batt	ery CJ1W-BA	AT01)	10 years at 40°C		5 years at 25°C (for battery CJ1W-BAT01)	10 years a	t 40°C	
life		8 years of o		_	-	-	_	8 years of continuous operation at 40°C	_	_	-
er con	sumption *						_				
cons	imum power sumption including es and expansions	121 W	121 W	75 W	66 W	69 W	50 W	101 W	61 W	42 W	41 W
cons	imum power sumption excluding es and expansions	86 W	86 W	52 W	45 W	46 W	27 W	86 W	46 W	27 W	26 W
Drive	es						_	1	•	1	1
	HDD 320 GB	2 W							_		
	HDD 500 GB	2 W							_		
	HDD 1 TB	2 W							_		
	SSD SLC 32 GB	2 W						_			
	SSD SLC 64 GB 2 W					-					
SSD MLC 128 GB 2 W					-						
	SSD MLC 500 GB	3 W						_			
	SSD 3DTLC 1 TB	_	3 W					_			
	CFast MLC 64 GB			-				1 W			
	CFast MLC 128 GB			_				1 W			
	CFast MLC 256 GB			_				1 W			
Expa	ansions						_	1			
	USB	14 W max.	((2 x 500 mA	at 5 V) + (2	x 900 mA at	5 V))					
	PCIe	15 W max.	1	, ,	5 W max.	5 W max.	5 W max.		_		

*The total power consumption is the sum of the power consumption of all items that are installed in your Industrial Box PC.

To guarantee S8BA UPS operation in combination with our IPC, the specified combination of UPS and power-supply must be used.

Ite	em	NYB1E / NYB27	NYB35 / NYB2C / NYB27-□0 / NYB2A		
Minimum power	Power supply	240 W	120 W		
requirements	UPS	240 W	120 W		

Components and functions

The intent behind our IPC platform is to empower engineers to become unstoppable in developing machines and factories that are better, faster and safer by giving them the freedom and flexibility to explore the opportunities provided by modern IT. In line with Omron's traditional quality standards, the Industrial Box PC is designed to meet the demands of industrial users for maximum robustness and reliability.

All maintenance sensitive products (HDD/SDD, fan, battery, and PCIe Card) can be easily reached from the outside of the system. No need to open the electronics compartment, less risk on failure.

Optional connection

RS-232C, DVI-D, NY Monitor Link or GigE LAN. NY Monitor Link allows high speed video and data communication over 100 m via Ethernet cable.

DVI-D video

Digital, up to 1,920 x 1,200 pixels at 60 Hz (Intel[®] Core[™] i7: DVI-I (Digital or analog))

3x High speed Ethernet

10BASE-T, 100BASE-TX or 1000BASE-T

2x USB2.0

500 mA maximum current Maximum cable length: 5 m

2x USB3.0

900 mA maximum current Maximum cable length: 3 m

Indication LEDs

Robust Mechanics

Full metal housing with black industrial coating

Industrial Design

Winner of the 2016 Red Dot design award* for excellent industrial design



1x PCle slot

Half Length Cards 6.6 inches Standard Height Cards 4.2 inches Easy PCIe mounting drawer

Intel® Xeon®, Intel® Core™ i7: X4 (4 lanes) Other CPUs: X1 (1 lane)

1x SD Memory Card slot

SDHC type (SD 2.0 specification) Up to 32 GB capacity

1x CFast Card slot

Storage

2.5 inch Solid State Drive (SSD) or Hard Disk Drive (HDD), 7 mm height

I/O (UPS connection)

Input:

Power sequence signal

Output:

SPST-NO contact configuration

24 VDC at 2 A switching capacity (resistive load)

Power switch

24 VDC Power

24 VDC non isolated Lockable power connector

Note: Not all combinations are possible or standard available. Please contact your Omron representative to discuss the possibilities.

* The Red Dot design award has been presented by the Design Zentrum Nordrhein Westfalen since 1955. It is one of the best-respected design competitions in the world, along with the iF award (Germany) and IDEA (the United States).

Environmental Specifications

	Item	Specifications
	Ambient operating temperature *1	0 to 55°C
	Ambient storage temperature *1	-20 to 70°C
	Ambient operating humidity *1	10% to 90% with no condensation
	Ambient storage humidity *1	10% to 90% with no condensation
	Operating atmosphere	No corrosive gases
	Altitude	2,000 m max.
Operation environment	Noise resistance (during operation)	Conforms to IEC61000-4-4, 2kV (power lines)
	Vibration resistance (during operation)	Conforms to IEC 60068-2-6. For a product with an SSD: 5 to 8.4 Hz with 3.5 mm single amplitude and 8.4 to 150 Hz with 9.8 m/s² for 10 times each in X, Y and Z directions. For a product with a HDD the vibration resistance depends on the mounting orientation *2.
	Shock resistance (during operation)	Conforms to IEC 60068-2-27. 147 m/s², 3 times in each X, Y and Z directions
	Installation method	Book mount, Wall mount
	Pollution degree	2 or less: Meets IEC 61010-2-201.
Applicable sta	andards *3	EU Directives: EMC Directive 2014/30/EU (EN 61131-2) and RoHS Directive KC Registration, RCM, cULus, EAC

^{*1.} The allowed ambient operating temperature and ambient humidity depend on product type, CPU type, mounting orientation, and storage device type.

*2. Vibration resistance depends on the Industrial Box PC's mounting orientation and storage device type:

Mounting orientation	SSD or CFast Card	HDD
Book	9.8 m/s ²	2.5 m/s ²
Wall		4.9 m/s ²

^{*3.} Refer to the OMRON website (www.ia.omron.com) or contact your OMRON representative for the most recent applicable standards for each model.

Storage Device Specifications

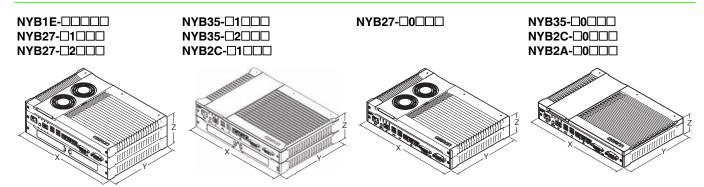
Item	Specifications												
Model	NY000- AS00	NY000- AS01	NY000- AS03	NY000- AS04	NY000- AS05	NY000- AS07	NY000- AS08	NY000- AH00	NY000- AH01	NY000- AH02	NY000- AT00	NY000- AT01	NY000- AT02
Capacity	32 GB	64 GB	64 GB	128 GB	500 GB	1 TB	256 GB	320 GB	500 GB	1 TB	64 GB	128 GB	256 GB
Туре	SSD (SLC	C)	SSD (SLC)	SSD (MLC)	SSD (MLC)	SSD (3DTLC)	SSD (MLC)	HDD	HDD	HDD	CFast (MLC)	CFast (MLC)	CFast (MLC)
S.M.A.R.T. support	Yes												
Rotation speed	-	_	_	-	-	_	-	5,400 r/min			-	-	-
Interface	Serial AT	A 3.1						Serial ATA	3.0		Serial ATA 3.1		
Sustained standard read speed	Up to 160 MB/s	Up to 160 MB/s	Up to 500 MB/s	Up to 530 MB/s	Up to 415 MB/s	Up to 550 MB/s	Up to 530 MB/s	-	-	_	Up to 530 MB/s	Up to 530 MB/s	Up to 530 MB/s
Sustained standard write speed	Up to 145 MB/s	Up to 150 MB/s	Up to 370 MB/s	Up to 190 MB/s	Up to 200 MB/s	Up to 340 MB/s	Up to 210 MB/s	_	_	_	Up to 100 MB/s	Up to 190 MB/s	Up to 210 MB/s
Operating temperature	0 to 70°C					5 to 55°C	5 to 55°C	0 to 60°C -40 to 85°C					
Operating humidity	10% to 95 (with no condensa		10% to 85% (with no condens ation)	10% to 95%			8% to 90% (with no condensation)			10% to 95% (with no condensation)			
Storage temperature	-40 to 100)°C	-45 to 90°C	-55 to 95°	-40 to 65°C		;	-55 to 95°C					
Storage humidity	10% to 95	10% to 95% (with no condensation)					8% to 90% (with no condensation) 5% to 95% (with no condensation)			10% to 95% (with no condensation)			
Life	1,500 TB written	3,000 TB written	1900 TB written	208 TB written	154 TB written	1000 TB written	416 TB written	or 20,000 powered-ON hours (whichever comes first) under the following conditions: • 25°C at 101.3 kPa • Less than		Average Annualized Failure Rate (AFR): 0.50% Under the following conditions: • Case Temperat ure 40°C • Power on Hours (POH) ≤ 3120	125 TB written	208 TB written	417 TB written

Note: Orders for NY000-AS02 are no longer accepted, as of November 30, 2018.

^{*1.} Powered-ON hours include sleep and standby modes.

^{*2.} Operation includes seeking, writing, and reading functions.

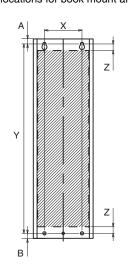
Dimensions

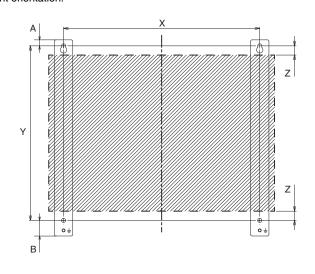


	Specifications								
Item	Вох								
	NYB1E-□□□□□ NYB27-□1□□□ NYB27-□2□□□	NYB35-□1□□□ NYB35-□2□□□ NYB2C-□1□□□	NYB27-🗆0 🗆 🗆	NYB35-□0□□□ NYB2C-□0□□□ NYB2A-□0□□□					
Dimensions	Width X = 282 mm Depth Y = 195 mm. Y = 200 mm including the DVI connectors. Height Z = 88.75 mm	Width X = 282 mm Depth Y = 195 mm. Y = 200 mm including the DVI connectors. Height Z = 73 mm	Width X = 282 mm Depth Y = 195 mm. Y = 200 mm including the DVI connectors. Height Z = 56 mm	Width X = 282 mm Depth Y = 195 mm. Y = 200 mm including the DVI connectors. Height Z = 41 mm					
Weight	3.8 kg	3.0 kg	2.6 kg	2.1 kg					

Bracket Specifications

The metal mounting brackets mount your Industrial Box PC and they are the connection for the functional ground. Use metal screws with a diameter of 4 mm or 5 mm to mount the brackets. Mounting screw locations for book mount and wall mount orientation:





(Unit: mm)

	Bracket type	Bracket ID	Drill Specifications			Product Dimensions			
Model			Hole Distance X	Hole Distance Y	Distance Z	Bracket Width	Bracket Height	Top to hole A	Top to hole B
All	Wall mount	NY000-AB01	245 mm	218 mm	12 mm	23 mm	245 mm	7.5 mm	19.5 mm
NYB1E NYB27-□1□□□ NYB27-□2□□□	Book mount	NY000-AB00	60 mm	303 mm	11 mm	96 mm	319 mm	8 mm	8 mm
NYB35-□1□□□ NYB35-□2□□□ NYB2C-□1□□□	Book mount	NY000-AB02	50 mm	303 mm	11 mm	80 mm	319 mm	8 mm	8 mm
NYB35-□0□□□ NYB2C-□0□□□	Book mount	NY000-AB04	N/A	298 mm	11 mm	47 mm	339 mm	8 mm	28 mm
NYB27-□0□□□	Book mount	NY000-AB05	25 mm	303 mm	11 mm	63 mm	339 mm	8 mm	28 mm

Recommended Related Products



Industrial Monitor NY-series

The Industrial Monitor is of key importance at the interface between operator and system. The Industrial Monitor is efficient, effective and highly visible with an attractive design.



Industrial Panel PC NY-series

The Industrial Panel PC intelligently combines the functionality of the Industrial Box PC and Industrial Monitor. No cables are used between the two components, which ensures optimal signal distribution and reliable operation in industrial environments.



UPS S8BA-series

The OMRON S8BA UPS protects the Industrial Box PC from power failures, voltage variations and instantaneous voltage drops.

Related Manuals

The following manuals are related. Use these manuals for reference.

Manual name	Cat. No.	Model numbers	Application	Description
Industrial Box PC User's Manual	W553	NYB1E1	Learning all basic information about the Industrial Box PC. This includes introductory information with features, hardware overview, software overview, specifications, mounting, wiring, connecting, operating and maintaining the Industrial Box PC.	An introduction to the Industrial Box PC is provided along with the following information: • Overview • Hardware • Software • Specifications • Installation • Operating Procedures • Maintenance
NY-Series Industrial Box-PC without OS User's Manual	W586	NYB1E1	Learning about the Omron Industrial PC functionality without an installed Operating System	An introduction to the Industrial Box PC is provided along with the following information: Overview Hardware Software Specifications Installation Operating Procedures Maintenance
Industrial Monitor User's Manual	W554	NYM19W-C1□□□ NYM15W-C10□□ NYM12W-C10□□	Learning all basic information about the Industrial Monitor. This includes introductory information with features, hardware overview, specifications, mounting, wiring, connecting, operating and maintaining the Industrial Monitor.	An introduction to the Industrial Monitor is provided along with the following information: • Overview • Hardware • Software • Specifications • Installation • Operating Procedures • Maintenance
Industrial Panel PC User's Manual	W555	NYP35-0-0-15WC100-17WC100-12WC100-12WC100-15WC100-15WC100-12WC100-12WC100-19WC100-19WC100-19WC100-19WC100-19WC100-19WC100-19WC100-19WC100-19WC100-19WC100-19WC100-19WC100-19WC100-19WC100-19WC100-19WC100-19WC100-19WC100-19WC100-19WC100-19WC100-19WC100-19WC100-19WC100-19WC100-19WC100-19WC100-19WC100-19WC100-19WC100-19WC100-19WC100-19WC100-19WC100-19WC100-19WC100-19WC100-19WC100-19WC100-19WC100-19WC100-19WC100-19WC100-19WC100-19WC100-19WC100-19WC100-19WC100-19WC100-19WC100-19WC100-19WC100-19WC100-19WC100-19WC100-19WC100-19WC100-19WC100-19WC100-19WC100-19WC100-19WC100-19WC100-19WC100-19WC100-19WC100-19WC100-19WC100-19WC100-19WC100-19WC100-19WC100-19WC100-19WC100-19WC100-19WC100-19WC100-19WC100-19WC100-19WC100-19WC100-19WC100-19WC100-19WC100-19WC100-19WC100-19WC100-19WC100-19WC100-19WC100-19WC100-19WC100-19WC100-19WC100-19WC100-19WC100-19WC100-19WC100-19WC100-19WC100-19WC100-19WC100-19WC100-19WC100-19WC100-19WC100-19WC100-19WC100-19WC100-19WC100-19WC100-19WC100-19WC100-19WC100-19WC100-19WC100-19WC100-19WC100-19WC100-19WC100-19WC100-19WC100-19WC100-19WC100-19WC100-19WC100-19WC100-19WC100-19WC100-19WC100-19WC100-19WC100-19WC100-19WC100-19WC100-19WC100-19WC100-19WC100-19WC100-19WC100-19WC100-19WC100-19WC100-19WC100-19WC100-19WC100-19WC100-19WC100-19WC100-19WC100-19WC100-19WC100-19WC100-19WC100-19WC100-19WC100-19WC100-19WC100-19WC100-19WC100-19WC100-19WC100-19WC100-19WC100-19WC100-19WC100-19WC100-19WC100-19WC100-19WC100-19WC100-19WC100-19WC100-19WC100-19WC100-19WC100-19WC100-19WC100-19WC100-19WC100-19WC100-19WC100-19WC100-19WC100-19WC100-19WC100-19WC100-19WC100-19WC100-19WC100-19WC100-19WC100-19WC100-19WC100-19WC100-19WC100-19WC100-19WC100-19WC100-19WC100-19WC100-19WC100-19WC100-19WC100-19WC100-19WC100-19WC100-19WC100-19WC100-19WC100-19WC100-19WC100-19WC100-19WC100-19WC100-19WC100-19WC100-19WC100-19WC100-19WC100-19WC100-19WC100-19WC100-19WC100-19WC100-19WC100-19WC100-19WC100-19WC100-19WC100-19WC100-19WC100-19WC100-19WC100-19WC100-19WC100-19WC100-19WC100-19WC100-19WC100-19WC100-19WC100-19WC100-19WC100-19WC100-19WC100-19WC	Learning all basic information about the Industrial Panel PC. This includes introductory information with features, hardware overview, software overview, specifications, mounting, wiring, connecting, operating and maintaining the Industrial Panel PC.	An introduction to the Industrial Panel PC is provided along with the following information: Overview Hardware Software Specifications Installation Operating Procedures Maintenance
NY-Series Industrial Panel-PC without OS User's Manual	W587	NYP35-__\0_\-\-15WC100_\ NYP35-_\0_\-12WC100_\ NYP2C-_\0_\-15WC100_\ NYP2C-_\0_\-15WC100_\ NYP35-_\0_\-19WC1_\0_\ NYP35-_\0_\-19WC1_\0_\	Learning about the Omron Industrial PC functionality without an installed Operating System	An introduction to the Industrial Panel PC is provided along with the following information: Overview Hardware Software Specifications Installation Operating Procedures Maintenance
UPS S8BA User's Manual	U702	S8BA	Learning the information that is necessary to use the Uninterruptible Power Supply (UPS) Unit.	An introduction to the UPS is provided along with the following information: Overview Preparation Installation and Connection Check and Start Operation Maintenance and Inspection Shutdown Processing I/O Signal Functions Troubleshooting
NY-series Operating Systems and Software Utilities Manual	W616	NYB NYP	Learning all software related information about the Industrial Box PC. This includes introductory information, installation, operating procedures and maintenance. Mainly software information is provided.	An introduction to the Box PC is provided along with the following information: Overview Software Specifications Installation Operating Procedures Maintenance

Terms and Conditions Agreement

Read and understand this catalog.

Please read and understand this catalog before purchasing the products. Please consult your OMRON representative if you have any questions or comments.

Warranties.

- (a) Exclusive Warranty. Omron's exclusive warranty is that the Products will be free from defects in materials and workmanship for a period of twelve months from the date of sale by Omron (or such other period expressed in writing by Omron). Omron disclaims all other warranties, express or implied.
- (b) Limitations. OMRON MAKES NO WARRANTY OR REPRESENTATION, EXPRESS OR IMPLIED, ABOUT NON-INFRINGEMENT, MERCHANTABILITY OR FITNESS FOR A PARTICULAR PURPOSE OF THE PRODUCTS. BUYER ACKNOWLEDGES THAT IT ALONE HAS DETERMINED THAT THE

PRODUCTS WILL SUITABLY MEET THE REQUIREMENTS OF THEIR INTENDED USE.

Omron further disclaims all warranties and responsibility of any type for claims or expenses based on infringement by the Products or otherwise of any intellectual property right. (c) Buyer Remedy. Omron's sole obligation hereunder shall be, at Omron's election, to (i) replace (in the form originally shipped with Buyer responsible for labor charges for removal or replacement thereof) the non-complying Product, (ii) repair the non-complying Product, or (iii) repay or credit Buyer an amount equal to the purchase price of the non-complying Product; provided that in no event shall Omron be responsible for warranty, repair, indemnity or any other claims or expenses regarding the Products unless Omron's analysis confirms that the Products were properly handled, stored, installed and maintained and not subject to contamination, abuse, misuse or inappropriate modification. Return of any Products by Buyer must be approved in writing by Omron before shipment. Omron Companies shall not be liable for the suitability or unsuitability or the results from the use of Products in combination with any electrical or electronic components, circuits, system assemblies or any other materials or substances or environments. Any advice, recommendations or information given orally or in writing, are not to be construed as an amendment or addition to the above warrantv.

See http://www.omron.com/global/ or contact your Omron representative for published information.

Limitation on Liability; Etc.

OMRON COMPANIES SHALL NOT BE LIABLE FOR SPECIAL, INDIRECT, INCIDENTAL, OR CONSEQUENTIAL DAMAGES, LOSS OF PROFITS OR PRODUCTION OR COMMERCIAL LOSS IN ANY WAY CONNECTED WITH THE PRODUCTS, WHETHER SUCH CLAIM IS BASED IN CONTRACT, WARRANTY, NEGLIGENCE OR STRICT LIABILITY.

Further, in no event shall liability of Omron Companies exceed the individual price of the Product on which liability is asserted.

Suitability of Use.

Omron Companies shall not be responsible for conformity with any standards, codes or regulations which apply to the combination of the Product in the Buyer's application or use of the Product. At Buyer's request, Omron will provide applicable third party certification documents identifying ratings and limitations of use which apply to the Product. This information by itself is not sufficient for a complete determination of the suitability of the Product in combination with the end product, machine, system, or other application or use. Buyer shall be solely responsible for determining appropriateness of the particular Product with respect to Buyer's application, product or system. Buyer shall take application responsibility in all cases.

NEVER USE THE PRODUCT FOR AN APPLICATION INVOLVING SERIOUS RISK TO LIFE OR PROPERTY OR IN LARGE QUANTITIES WITHOUT ENSURING THAT THE SYSTEM AS A WHOLE HAS BEEN DESIGNED TO ADDRESS THE RISKS, AND THAT THE OMRON PRODUCT(S) IS PROPERLY RATED AND INSTALLED FOR THE INTENDED USE WITHIN THE OVERALL EQUIPMENT OR SYSTEM.

Programmable Products.

Omron Companies shall not be responsible for the user's programming of a programmable Product, or any consequence thereof.

Performance Data.

Data presented in Omron Company websites, catalogs and other materials is provided as a guide for the user in determining suitability and does not constitute a warranty. It may represent the result of Omron's test conditions, and the user must correlate it to actual application requirements. Actual performance is subject to the Omron's Warranty and Limitations of Liability.

Change in Specifications.

Product specifications and accessories may be changed at any time based on improvements and other reasons. It is our practice to change part numbers when published ratings or features are changed, or when significant construction changes are made. However, some specifications of the Product may be changed without any notice. When in doubt, special part numbers may be assigned to fix or establish key specifications for your application. Please consult with your Omron's representative at any time to confirm actual specifications of purchased Product.

Errors and Omissions. Information presented by Omron Companies has been checked and is believed to be accurate; however, no responsibility is assumed for clerical, typographical or proofreading errors or omissions.

2022.3

In the interest of product improvement, specifications are subject to change without notice.

